

## TECE wall-mounted floor drain with Adda Tätfolie

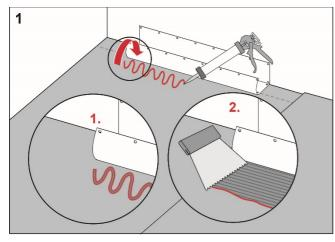
## Execution

Install the TECE floor drain close to the wall in accordance with the instructions from TECE.

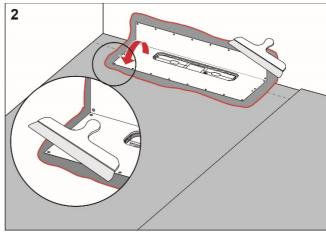
## **Preparation**

Carefully check the factory-fitted drain collar. If it is damaged, the collar should be replaced.

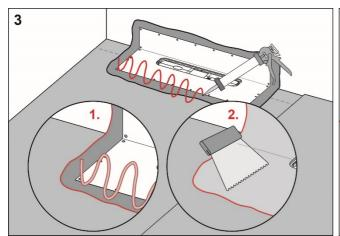
## **Procedure**



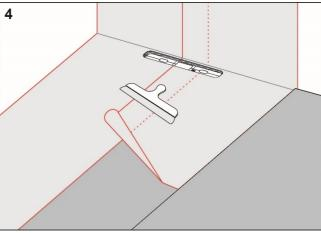
Apply Adda Skarvlim to the floor and wall areas which the drain collar will cover. Spread the adhesive with a fine-toothed adhesive spreader.



Unfold the collar on the floor and wall. Carefully smooth out the collar and ensure that no wrinkles or blisters occur.



Apply Adda Skarvlim on the drain collar and Adda Membran to the rest of the floor and wall area.



Install Adda Tätfolie and overlap the drain collar by a minimum of 35 mm. Seal all seams with Adda Membran.





Complies with the
Trade Rules of the Swedish Ceramic Tile
Council for Wet Areas
BBV 21:1